

Stainless Steel Sinks & Accessories

200064

Address: 5171 Steeles Ave West, Toronto M2N 3G7

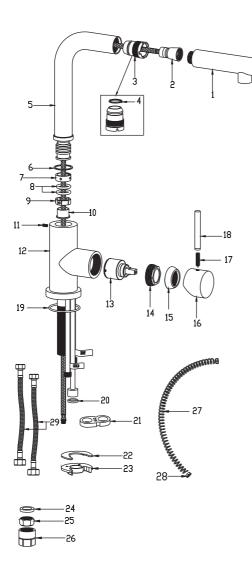
Installation Instruction

Single Handle Pull-down Kitchen Faucet



Replacement Parts

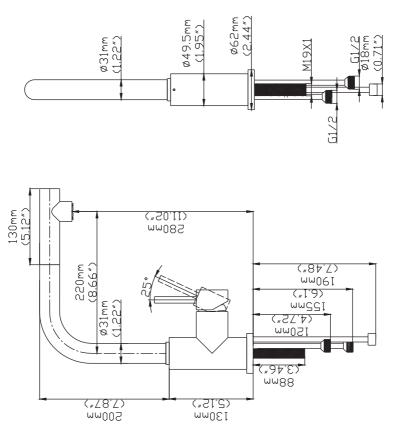
Keep this manual for ordering replacement parts.

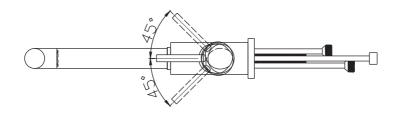


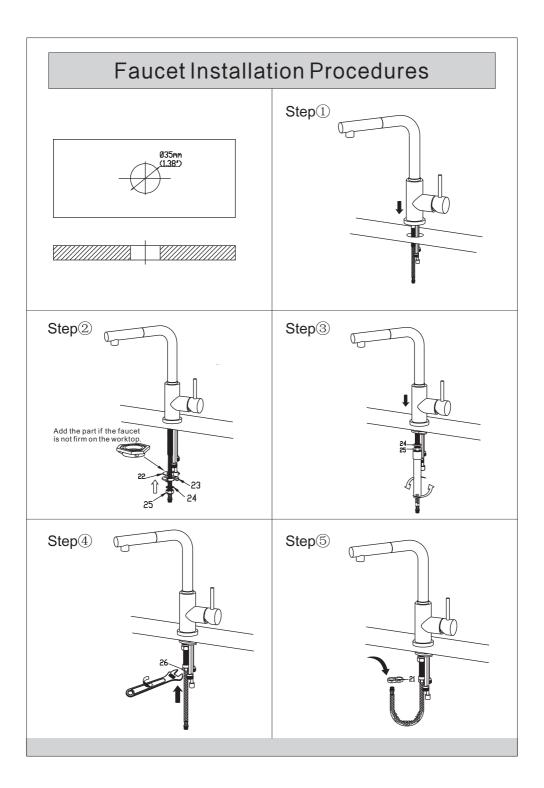
NO NAME


- 1. Nozzle
- 2. Hose
- 3. plastic cover
- 4. Spring ring
- 5. Spout
- 6. Anti-friction gasket
- 7. Plastic cover
- 8. O-ring
- 9. Plastic cover
- 10. Noise muffler
- 11. Screw
- 12. Faucet body
- 13. Cartridge
- 14. Lock nut
- 15. Cartridge holder
- 16. Handle body
- 17. Screw
- 18. Knob
- 19. O-ring
- 20. Flat gasket
- 21. Spring holder
- 22. Rubber gasket
- 23. Stainless steel gasket
- 24. Gasket
- 25. Hexagon nut
- 26. Plastic nut
- 27. Spring
- 28. Anti-friction cover
- 29. Hose

Product Dimension Drawing







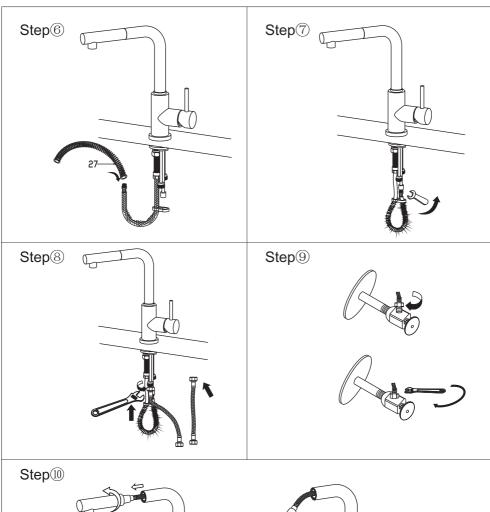


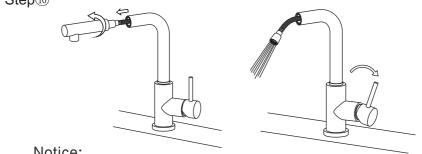


Product Dimension Drawing





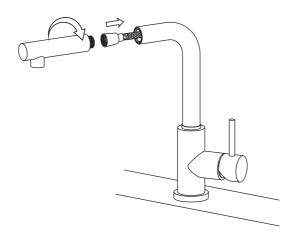




Notice:

Please removing all of the sand, silt and other things from the water hose before assembling, to avoid blocking the faucet and effecting water rate. Please use the special tools to disassemble it and wash with pneumatic equipment, if the faucet blocked.

Step ①



Step ①

